

# Super-Luminescent Light Emitting Diode Device


# IPSDD1306 (1310nm)

#### Features

- • Wide Optical Bandwidth
- • Very Low Spectral Ripple
- • Output Power in SM Fiber and PM Fiber

# Applications

- · Chromatic Mode Dispersion Measurement
- • Broadband Light Source for Insertion Loss Test
- • Biomedical Imaging Device
- Clinical Healing Equipment



### **Device Specifications**

Parameter	Symbol	Min.	Typ.	Max.	Unit
Central Wavelength	$\lambda_{c}$	1280	1310	1360	nm
3dB Bandwidth	$\Delta\lambda_{3dB}$	65	70	-	nm
Output Power in SM Fiber	Po	-	18	-	mW
Spectral Modulation Depth <sub>p-p</sub>	Δ	-	-	1.00	dB
Operating Current	I <sub>F</sub>	-	500	600	mA
Back Facet Monitor	Available upon request				

# **Absolute Maximum Ratings**

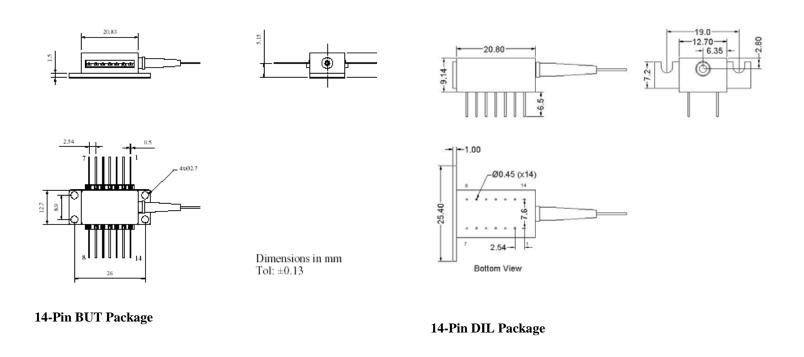
Parameter	Min.	Max.	Unit
Operating Temperature	- 20	70	°C
Storage Temperature	- 40	85	°C
TEC Drive Current	-	1.5	А
TEC Drive Voltage	-	3.6	V
Maximum Current	600 mA		mA
Thermistor Resistance	10kΩ @ 25°C		
SLD Chip Temperature Setting	25°C		
Fiber Type	SMF/PMF/MMF		
Fiber Jacket	250µm tight buffer with 900µm loose tube		
Package	14-pin DIL/14-pin BUT/8-pin BUT		
Lead Solder Temperature	260°C for 10 Seconds		

All information contained herein is believed to be accurate and is subject to change without notification. No responsibility is assumed. Please contact InPhenix for more information. InPhenix and the InPhenix logo are trademarks of InPhenix Inc. All rights are reserved.



# **Product Specification, Revision 1.51**

# **Package Dimensions**

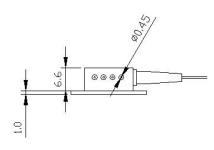


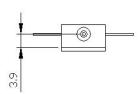
	Pin Defini	i <b>tion</b>					
14-pin BUT package			14-pin DIL package				
Pin	Function	Pin	Function	Pin	Function	Pin	Function
1	TEC (+)	8	NC	1	TEC (+)	8	NC
2	Thermistor	9	NC	2	NC	9	SLD (-)
3	NC	10	SLD (+)	3	NC	10	Case
4	NC	11	SLD (-)	4	NC	11	Thermistor
5	Thermistor	12	NC	5	SLD (+)	12	Thermistor
6	NC	13	Case	6	NC	13	NC
7	NC	14	TEC (-)	7	NC	14	TEC (-)

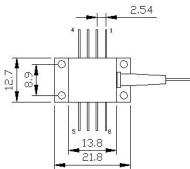
• If the SLD is ordered with a Back Facet Monitor, Pin 7 is PD-Cathode and Pin 8 is PD+Anode

# **INPHENIX**

# **Product Specification, Revision 1.51**









## **Pin Definition**

8-pin BUT package		
Pin	Function	
1	TEC (+)	
2	NC	
3	NC	
4	SLED (+)	
5	SLED (-)	
6	Thermistor	
7	Thermistor	
8	TEC (-)	

All information contained herein is believed to be accurate and is subject to change without notification. No responsibility is assumed. Please contact InPhenix for more information. InPhenix and the InPhenix logo are trademarks of InPhenix Inc. All rights are reserved.



### Part Numbering System

	IPSDDXXXX -
<b>Model:</b> IPSDDXXXX: SLD	) Device
Package: 1: 14-pin DIL 2: 8-pin Butterfly 3: 14-pin Butterfly	
Fiber Type: 1: SM Fiber 2: PM Fiber	3: MM Fiber
<b>Jacket Type:</b> 1: 900µm 2: 250µm tight buffe	er
Connector Type: 0: No Connector	
3: FC/APC	7: SC/APC

4: FC/UPC 8: SC/UPC

#### **Back Facet Monitor:**

Available upon request

**Example:** IPSDD0805-1224: 850nm SLD in 14-pin DIL with 250µm tight buffered PM Fiber with FC/UPC connectors

#### **Corporate Office**

250 North Mines Rd Livermore, CA 94551 Tel: 925.606.8809 Fax: 925.606.8810 www.inphenix.com sales@inphenix.com

All information contained herein is believed to be accurate and is subject to change without notification. No responsibility is assumed. Please contact InPhenix for more information. InPhenix and the InPhenix logo are trademarks of InPhenix Inc. All rights are reserved.